PRIDE Questionnaire Report for Faculty and Staff 2004-05 Pride National Summary / Faculty and Staff

February 1, 2006

Contents

1	Intro	oduction	1
2	Sum	nmary Information	3
	2.1	Drug Programs	3
		2.1.1 Effectiveness Of Programs	3
		2.1.2 Less Known Programs	4
	2.2	Safety In The Workplace	4
	2.3	Drug Policy	5
		2.3.1 Knowledge of School Drug Policy	5
		2.3.2 Compliance With School Drug Policy	5
	2.4	Drug Use	5
	2.5	Drug Information Quiz	6
		2.5.1 Alcohol Quiz Results	6
		2.5.2 Marijuana Quiz Results	6
		2.5.3 Tobacco Quiz Results	7
	2.6	Training Needs	7
	2.7	Graphs of Training Needs	8
	2.8	Graphs of Faculty Perceptions of Student Use	12
	2.9	Graphs of Drug Information Quiz	17
3	Perc	centage Tables	19
	3.1	Information About My Work	20
	3.2	Drug Information	21
		3.2.1 Alcohol	21
		3.2.2 Marijuana	23
		3.2.3 Tobacco	24
	3.3	Drug Use Behavior of Students	25
	3.4	Safety in the Workplace	28
	3.5	School Personnel Opinions	30
	3.6	School Personnel Perceptions	31
	3.7	Training Needs	33
	3.8	School Programs	35
	3.9	School Policy	37

List of Tables

3.1	My major teaching area is	20
3.2	I work at an	
3.3	May cause liver damage (correct response is YES)	
3.4	May cause cancer (correct response is YES)	21
3.5	10% of Alcohol users become addicted (correct response is YES)	21
3.6	Is fat soluble (correct response is NO)	21
3.7	Wine coolers have less alcohol than beer (correct response is NO)	21
3.8	Is a stimulant (correct response is NO)	
3.9	Will decrease reaction time (correct response is YES)	
	May hurt immune system (correct response is YES)	
	Is fat soluble (correct response is YES)	
3.12	May cause birth defects (correct response is YES)	23
	May cause cancer (correct response is YES)	
	Is less addictive than alcohol (correct response is NO)	
	Is legal in some states (correct response is NO)	
3.16	Approved by FDA as a treatment for AIDS (correct response is NO)	23
	Causes cancer (correct response is YES)	
3.18	Causes low birth weight (correct response is YES)	24
	Is less addictive than alcohol (correct response is NO)	24
	Causes early skin damage (correct response is YES)	24
	Will decrease reaction time (correct response is NO)	24
3.22	Most users are addicted by age 14 (correct response is YES)	24
3.23	Use by teens increasing (correct response is NO)	24
3.24	Within the past year, what percentage of your school's students used cigarettes	25
3.25	Within the past year, what percentage of your school's students used smokeless tobacco	25
3.26	Within the past year, what percentage of your school's students used cigars	25
3.27	Within the past year, what percentage of your school's students used beer	25
3.28	Within the past year, what percentage of your school's students used wine coolers	25
3.29	Within the past year, what percentage of your school's students used liquor	25
3.30	Within the past year, what percentage of your school's students used marijuana	25
3.31	Within the past year, what percentage of your school's students used cocaine	26
3.32	Within the past year, what percentage of your school's students used uppers	26
3.33	Within the past year, what percentage of your school's students used downers	26
3.34	Within the past year, what percentage of your school's students used inhalants	26
3.35	Within the past year, what percentage of your school's students used hallucinogens	26
3.36	Within the past year, what percentage of your school's students used heroin	26
3.37	Within the past year, what percentage of your school's students used anabolic steroids .	26

LIST OF TABLES iv

3.38	Within the past year, what percentage of your school's students used ecstasy	27
3.39	Within the past year, what percentage of your school's students used oxycontin	27
3.40	My workplace is safe	28
3.41	My workplace is unsafe due to: Alcohol and/or drug use by students	28
3.42	My workplace is unsafe due to: Drug dealing by students	28
3.43	My workplace is unsafe due to: Students who carry weapons	28
3.44	My workplace is unsafe due to: "Outsiders" coming into the school	28
3.45	My workplace is unsafe due to: Students being more violent than in the past	28
3.46	My workplace is unsafe due to: Rules being unclear or not enforced	28
3.47	My workplace is unsafe due to: Lack of cooperation when police are called	29
3.48	My workplace is unsafe due to: Influence of violence in movies and music	29
3.49	My workplace is unsafe due to: Lack of security officer (police) at my school	29
3.50	My workplace is unsafe due to: Poor parental support for school policies	29
3.51	Parents set clear rules for their children	30
3.52	Students buy and sell drugs when NOT at school	30
3.53	Students buy and sell drugs AT school	30
3.54	Teachers talk to students about the dangers of alcohol and drug use	30
3.55	Parents talk to students about the dangers of alcohol and drug use	30
3.56	Students skip school without parents' parmission	30
3.57	The administration informs parents of prom night dangers	31
	My school has a dress code that prohibits advertising alcohol & drugs	31
	My school suspends students who are truant	31
3.59	Wy school suspends students who are truaint	
	Our school curriculum promotes "NO USE" for alcohol and drugs	31
3.60		31 31
3.60 3.61	Our school curriculum promotes "NO USE" for alcohol and drugs	
3.60 3.61 3.62	Our school curriculum promotes "NO USE" for alcohol and drugs	31 31
3.60 3.61 3.62 3.63	Our school curriculum promotes "NO USE" for alcohol and drugs The administration follows up on all alcohol and drug use reports School personnel know that information which is life threatening must be disclosed School personnel know how to get help from outside the school for students who use alcohol and drugs	31 31 31
3.60 3.61 3.62 3.63 3.64	Our school curriculum promotes "NO USE" for alcohol and drugs	31 31
3.60 3.61 3.62 3.63 3.64	Our school curriculum promotes "NO USE" for alcohol and drugs The administration follows up on all alcohol and drug use reports School personnel know that information which is life threatening must be disclosed School personnel know how to get help from outside the school for students who use alcohol and drugs School personnel always report students whom they suspect of using or dealing drugs School personnel always report students whom they suspect of bullying or threatening	31 31 31 32
3.60 3.61 3.62 3.63 3.64 3.65	Our school curriculum promotes "NO USE" for alcohol and drugs The administration follows up on all alcohol and drug use reports School personnel know that information which is life threatening must be disclosed School personnel know how to get help from outside the school for students who use alcohol and drugs School personnel always report students whom they suspect of using or dealing drugs School personnel always report students whom they suspect of bullying or threatening behavior	31 31 31 32 32
3.60 3.61 3.62 3.63 3.64 3.65	Our school curriculum promotes "NO USE" for alcohol and drugs	31 31 32 32 33
3.60 3.61 3.62 3.63 3.64 3.65 3.66 3.67	Our school curriculum promotes "NO USE" for alcohol and drugs The administration follows up on all alcohol and drug use reports School personnel know that information which is life threatening must be disclosed School personnel know how to get help from outside the school for students who use alcohol and drugs School personnel always report students whom they suspect of using or dealing drugs School personnel always report students whom they suspect of bullying or threatening behavior Recognizing signs and symptoms of alcohol and drug use Biological effects of alcohol and drugs	31 31 32 32 33 33
3.60 3.61 3.62 3.63 3.64 3.65 3.66 3.67 3.68	Our school curriculum promotes "NO USE" for alcohol and drugs The administration follows up on all alcohol and drug use reports School personnel know that information which is life threatening must be disclosed School personnel know how to get help from outside the school for students who use alcohol and drugs School personnel always report students whom they suspect of using or dealing drugs School personnel always report students whom they suspect of bullying or threatening behavior Recognizing signs and symptoms of alcohol and drug use Biological effects of alcohol and drugs How the child's social world may affect alcohol and drug use	31 31 32 32 33 33 33
3.60 3.61 3.62 3.63 3.64 3.65 3.66 3.67 3.68 3.69	Our school curriculum promotes "NO USE" for alcohol and drugs The administration follows up on all alcohol and drug use reports School personnel know that information which is life threatening must be disclosed School personnel know how to get help from outside the school for students who use alcohol and drugs School personnel always report students whom they suspect of using or dealing drugs School personnel always report students whom they suspect of bullying or threatening behavior Recognizing signs and symptoms of alcohol and drug use Biological effects of alcohol and drugs How the child's social world may affect alcohol and drug use Student refusal skills	31 31 32 32 33 33 33 33
3.60 3.61 3.62 3.63 3.64 3.65 3.66 3.67 3.68 3.69 3.70	Our school curriculum promotes "NO USE" for alcohol and drugs The administration follows up on all alcohol and drug use reports School personnel know that information which is life threatening must be disclosed. School personnel know how to get help from outside the school for students who use alcohol and drugs. School personnel always report students whom they suspect of using or dealing drugs. School personnel always report students whom they suspect of bullying or threatening behavior. Recognizing signs and symptoms of alcohol and drug use. Biological effects of alcohol and drugs. How the child's social world may affect alcohol and drug use. Student refusal skills. Drug education training and awareness programs for parents.	31 31 32 32 33 33 33 33 33
3.60 3.61 3.62 3.63 3.64 3.65 3.66 3.67 3.68 3.69 3.70 3.71	Our school curriculum promotes "NO USE" for alcohol and drugs	31 31 32 32 33 33 33 33 33 33
3.60 3.61 3.62 3.63 3.64 3.65 3.66 3.67 3.68 3.69 3.70 3.71 3.72	Our school curriculum promotes "NO USE" for alcohol and drugs The administration follows up on all alcohol and drug use reports School personnel know that information which is life threatening must be disclosed School personnel know how to get help from outside the school for students who use alcohol and drugs School personnel always report students whom they suspect of using or dealing drugs School personnel always report students whom they suspect of bullying or threatening behavior Recognizing signs and symptoms of alcohol and drug use Biological effects of alcohol and drugs How the child's social world may affect alcohol and drug use Student refusal skills Drug education training and awareness programs for parents Alcohol and other drug curricula Recognizing signs & symptoms of potential violence	31 31 32 32 33 33 33 33 33 33
3.60 3.61 3.62 3.63 3.64 3.65 3.66 3.67 3.68 3.69 3.70 3.71 3.72 3.73	Our school curriculum promotes "NO USE" for alcohol and drugs The administration follows up on all alcohol and drug use reports School personnel know that information which is life threatening must be disclosed School personnel know how to get help from outside the school for students who use alcohol and drugs School personnel always report students whom they suspect of using or dealing drugs School personnel always report students whom they suspect of bullying or threatening behavior Recognizing signs and symptoms of alcohol and drug use Biological effects of alcohol and drugs How the child's social world may affect alcohol and drug use Student refusal skills Drug education training and awareness programs for parents Alcohol and other drug curricula Recognizing signs & symptoms of potential violence Conflict resolution	31 31 32 32 33 33 33 33 33 33 34
3.60 3.61 3.62 3.63 3.64 3.65 3.66 3.67 3.68 3.70 3.71 3.72 3.73 3.74	Our school curriculum promotes "NO USE" for alcohol and drugs The administration follows up on all alcohol and drug use reports School personnel know that information which is life threatening must be disclosed School personnel know how to get help from outside the school for students who use alcohol and drugs School personnel always report students whom they suspect of using or dealing drugs School personnel always report students whom they suspect of bullying or threatening behavior Recognizing signs and symptoms of alcohol and drug use Biological effects of alcohol and drugs How the child's social world may affect alcohol and drug use Student refusal skills Drug education training and awareness programs for parents Alcohol and other drug curricula Recognizing signs & symptoms of potential violence Conflict resolution Violence prevention (bullying, threatening behaviors, etc.)	31 31 32 32 33 33 33 33 33 34 34
3.60 3.61 3.62 3.63 3.64 3.65 3.66 3.67 3.68 3.70 3.71 3.72 3.73 3.74 3.75	Our school curriculum promotes "NO USE" for alcohol and drugs The administration follows up on all alcohol and drug use reports School personnel know that information which is life threatening must be disclosed School personnel know how to get help from outside the school for students who use alcohol and drugs School personnel always report students whom they suspect of using or dealing drugs School personnel always report students whom they suspect of bullying or threatening behavior Recognizing signs and symptoms of alcohol and drug use Biological effects of alcohol and drugs How the child's social world may affect alcohol and drug use Student refusal skills Drug education training and awareness programs for parents Alcohol and other drug curricula Recognizing signs & symptoms of potential violence Conflict resolution Violence prevention (bullying, threatening behaviors, etc.) Personal liabilities and responsibilities	31 31 32 32 33 33 33 33 34 34 34
3.60 3.61 3.62 3.63 3.64 3.65 3.66 3.67 3.68 3.70 3.71 3.72 3.73 3.74 3.75 3.76	Our school curriculum promotes "NO USE" for alcohol and drugs The administration follows up on all alcohol and drug use reports School personnel know that information which is life threatening must be disclosed School personnel know how to get help from outside the school for students who use alcohol and drugs School personnel always report students whom they suspect of using or dealing drugs School personnel always report students whom they suspect of bullying or threatening behavior Recognizing signs and symptoms of alcohol and drug use Biological effects of alcohol and drugs How the child's social world may affect alcohol and drug use Student refusal skills Drug education training and awareness programs for parents Alcohol and other drug curricula Recognizing signs & symptoms of potential violence Conflict resolution Violence prevention (bullying, threatening behaviors, etc.) Personal liabilities and responsibilities Locating and using community resources	31 31 32 32 33 33 33 33 33 34 34 34 34
3.60 3.61 3.62 3.63 3.64 3.65 3.66 3.67 3.68 3.70 3.71 3.72 3.73 3.74 3.75 3.76 3.77	Our school curriculum promotes "NO USE" for alcohol and drugs The administration follows up on all alcohol and drug use reports School personnel know that information which is life threatening must be disclosed School personnel know how to get help from outside the school for students who use alcohol and drugs School personnel always report students whom they suspect of using or dealing drugs School personnel always report students whom they suspect of bullying or threatening behavior Recognizing signs and symptoms of alcohol and drug use Biological effects of alcohol and drugs How the child's social world may affect alcohol and drug use Student refusal skills Drug education training and awareness programs for parents Alcohol and other drug curricula Recognizing signs & symptoms of potential violence Conflict resolution Violence prevention (bullying, threatening behaviors, etc.) Personal liabilities and responsibilities Locating and using community resources Risk factor reduction	31 31 32 32 33 33 33 33 34 34 34 34 34
3.60 3.61 3.62 3.63 3.64 3.65 3.66 3.67 3.68 3.70 3.71 3.72 3.73 3.74 3.75 3.76 3.77 3.78	Our school curriculum promotes "NO USE" for alcohol and drugs The administration follows up on all alcohol and drug use reports School personnel know that information which is life threatening must be disclosed School personnel know how to get help from outside the school for students who use alcohol and drugs School personnel always report students whom they suspect of using or dealing drugs School personnel always report students whom they suspect of bullying or threatening behavior Recognizing signs and symptoms of alcohol and drug use Biological effects of alcohol and drugs How the child's social world may affect alcohol and drug use Student refusal skills Drug education training and awareness programs for parents Alcohol and other drug curricula Recognizing signs & symptoms of potential violence Conflict resolution Violence prevention (bullying, threatening behaviors, etc.) Personal liabilities and responsibilities Locating and using community resources Risk factor reduction Alcohol and drug curriculum for all grades	31 31 32 32 33 33 33 33 34 34 34 34 34 35
3.60 3.61 3.62 3.63 3.64 3.65 3.66 3.67 3.68 3.70 3.71 3.72 3.73 3.74 3.75 3.76 3.77 3.78 3.79	Our school curriculum promotes "NO USE" for alcohol and drugs The administration follows up on all alcohol and drug use reports School personnel know that information which is life threatening must be disclosed School personnel know how to get help from outside the school for students who use alcohol and drugs School personnel always report students whom they suspect of using or dealing drugs School personnel always report students whom they suspect of bullying or threatening behavior Recognizing signs and symptoms of alcohol and drug use Biological effects of alcohol and drugs How the child's social world may affect alcohol and drug use Student refusal skills Drug education training and awareness programs for parents Alcohol and other drug curricula Recognizing signs & symptoms of potential violence Conflict resolution Violence prevention (bullying, threatening behaviors, etc.) Personal liabilities and responsibilities Locating and using community resources Risk factor reduction Alcohol and drug curriculum for all grades Teacher training program for drug prevention education	31 31 32 33 33 33 33 33 34 34 34 34 35 35
3.60 3.61 3.62 3.63 3.64 3.65 3.66 3.67 3.68 3.70 3.71 3.72 3.73 3.74 3.75 3.76 3.77 3.78 3.79 3.80	Our school curriculum promotes "NO USE" for alcohol and drugs The administration follows up on all alcohol and drug use reports School personnel know that information which is life threatening must be disclosed School personnel know how to get help from outside the school for students who use alcohol and drugs School personnel always report students whom they suspect of using or dealing drugs School personnel always report students whom they suspect of bullying or threatening behavior Recognizing signs and symptoms of alcohol and drug use Biological effects of alcohol and drugs How the child's social world may affect alcohol and drug use Student refusal skills Drug education training and awareness programs for parents Alcohol and other drug curricula Recognizing signs & symptoms of potential violence Conflict resolution Violence prevention (bullying, threatening behaviors, etc.) Personal liabilities and responsibilities Locating and using community resources Risk factor reduction Alcohol and drug curriculum for all grades Teacher training program for drug prevention education Program for students who have an alcohol and/or drug problem	31 31 32 32 33 33 33 33 34 34 34 34 35 35 35
3.60 3.61 3.62 3.63 3.64 3.65 3.66 3.67 3.68 3.70 3.71 3.72 3.73 3.74 3.75 3.76 3.77 3.78 3.79 3.80 3.81	Our school curriculum promotes "NO USE" for alcohol and drugs The administration follows up on all alcohol and drug use reports School personnel know that information which is life threatening must be disclosed School personnel know how to get help from outside the school for students who use alcohol and drugs School personnel always report students whom they suspect of using or dealing drugs School personnel always report students whom they suspect of bullying or threatening behavior Recognizing signs and symptoms of alcohol and drug use Biological effects of alcohol and drugs How the child's social world may affect alcohol and drug use Student refusal skills Drug education training and awareness programs for parents Alcohol and other drug curricula Recognizing signs & symptoms of potential violence Conflict resolution Violence prevention (bullying, threatening behaviors, etc.) Personal liabilities and responsibilities Locating and using community resources Risk factor reduction Alcohol and drug curriculum for all grades Teacher training program for drug prevention education	31 31 32 32 33 33 33 33 34 34 34 34 35 35 35

LIST OF TABLES

3.83	Drug awareness/education program for parents	35
3.84	Crisis intervention team	35
3.85	Parent, Teacher, Student Association (PTA, PTO, etc)	36
3.86	Employee assistance program available	36
3.87	Violence prevention program	36
3.88	Policy for dealing with violence	36
3.89	Student assistance program	36
3.90	School personnel understand the school drug policy	37
3.91	School personnel know the consequences of student drug use	37
3.92	The school policy on drugs is applied fairly	37
3.93	The school policy is applied consistently	37
3.94	Strict enforcement of drug policy has minimized our problems	37
3.95	School policy on threatening behaviors by students is applied consistently	37
3.96	Strict enforcement of violence policy has minimized our problems	37

List of Figures

2.1	Training Needs Assessment Graph 1
2.2	Training Needs Assessment Graph 2
2.3	Training Needs Assessment Graph 3
2.4	Perceptions of Student Use of Tobacco
2.5	Perceptions of Student Use of Alcohol
2.6	Perceptions of Student Use of Illicit Drugs 1
2.7	Perceptions of Student Use of Illicit Drugs 2
2.8	Drug Information Quiz Averages

Chapter 1

Introduction

The following summary, graphs, and tables are compiled from data collected in your school(s) using the **PRIDE Questionnaire for Faculty and Staff**. These data reflect school personnel's:

- awareness and assessment of current alcohol and drug programs
- safety concerns,
- compliance and basic knowledge of policy,
- perceptions of student drug use,
- knowledge of drug information,
- and training needs.

This report will help your school and system planners decide which programs and policies to maintain, what new prevention/intervention programs to initiate, and what personnel training needs to address. The following pages summarize the results of the questionnaire. We suggest you distribute a copy of this summary to school faculty and to your Board of Education for system reports.

NOTE: Most drug use occurs at nights and weekends when school is not in session.

FOR GREATEST SUCCESS IN DECREASING DRUG USE, FACULTY, STUDENTS AND PARENTS MUST WORK TOGETHER TOWARD A DRUG-FREE LIFESTYLE.

If you have questions about this report or if you wish to have information on other **PRIDE Surveys** services and products, please call the **PRIDE Surveys** Office or write to the following address:

PRIDE Surveys

Janie Pitcock 160 Vanderbilt Court Bowling Green, KY 42103 1-800-279-6361 1-270-746-9596 www.pridesurveys.com

The following information is for PRIDE Surveys internal use only.

• Data Files: fs049999

• Filter:

Chapter 2

Summary Information

2.1 Drug Programs

2.1.1 Effectiveness Of Programs

The following school drug and alcohol programs are listed in order from most effective to least effective as determined by your personnel who expressed an opinion (percentage is based on those who **Agree** or **Strongly Agree** of those who agree or disagree):

- Parent, Teacher, Student Association (71.3% deemed effective)
- Policy For Dealing With Violence (60.6% deemed effective)
- Crisis Intervention Team (48.9% deemed effective)
- Student Assistance Program (47.2% deemed effective)
- Employee Assistance Program (42.7% deemed effective)
- Alcohol And Drug Curriculum For All Grades (42.1% deemed effective)
- Student Anti-Drug Organization or Program (41.4% deemed effective)
- Violence Prevention Program (36.0% deemed effective)
- Teacher Training Programs For Drug Prevention Ed. (26.3% deemed effective)
- Programs For Students With An Alcohol and Drug Problem (24.7% deemed effective)
- Drug Awareness/Ed. Program For Parents (24.4% deemed effective)
- Support Groups For Alcohol and Drug Recovering Students (19.8% deemed effective)

2.1.2 Less Known Programs

The following school drug and alcohol programs are listed in order from least well known to most well known. The percentage figures represent the portion of your faculty and staff who responded **Don't Know** or did not respond to the questions regarding the effectiveness of the programs.

- Support Groups For Alcohol and Drug Recovering Students (46.4%)
- Employee Assistance Program (43.0%)
- Drug Awareness/Ed. Program For Parents (41.2%)
- Programs For Students With An Alcohol and Drug Problem (40.3%)
- Student Assistance Program (36.9%)
- Violence Prevention Program (35.9%)
- Crisis Intervention Team (31.7%)
- Student Anti-Drug Organization or Program (31.0%)
- Teacher Training Programs For Drug Prevention Ed. (26.0%)
- Alcohol And Drug Curriculum For All Grades (25.2%)
- Policy For Dealing With Violence (19.6%)
- Parent, Teacher, Student Association (12.8%)

2.2 Safety In The Workplace

57.3% of the faculty and staff said their workplace is safe, while 42.7% said their workplace is **not safe**. Personnel in the latter groups said they **Agree** or **Strongly Agree** with the following reasons as to why they consider their workplace unsafe:

- Poor parental support for school policies (61.5%)
- Influence Of Violence In Movies And Music (54.0%)
- Students Being More Violent Than In The Past (51.4%)
- Rules Being Unclear Or Not Enforced (40.0%)
- Outsiders Coming Into The School (32.0%)
- Lack of security officer (police) at my school (26.0%)
- Alcohol And/Or Drug Use By Students (20.4%)

- Drug Dealing By Students (18.3%)
- Students Who Carry Weapons (14.0%)
- Lack Of Cooperation When Police Are Called (7.5%)

2.3 Drug Policy

2.3.1 Knowledge of School Drug Policy

The following list shows the percentage of faculty and staff who agreed (i.e. responed **Agree** or **Strongly Agree**) with the following statements:

- School personnel know that information which is life threatening must be disclosed (79.9%)
- School personnel understand the school drug policy (69.1%)
- School personnel know the consequences of student drug use (64.0%)
- School personnel know how to get help from outside the school for students who use alcohol and drugs (63.1%)

2.3.2 Compliance With School Drug Policy

The following list shows the percentage of faculty and staff who agreed (i.e. responed **Agree** or **Strongly Agree**) with the following statements:

- School personnel always report students whom they suspect of using or dealing drugs (60.9%)
- The school policy on drugs is applied fairly (58.4%)
- The school policy on drugs is applied consistently (55.0%)
- Strict enforcement of drug policy has minimized our problems (42.2%)

2.4 Drug Use

81.8% of the faculty and staff believe that students used marijuana within the past year. In order to estimate the percentage of the student population the faculty and staff believe are using marijuana, a mean category score is calculated. The mean category score is 3.108 which best corresponds to the category of 5-15%. This means that, on average, the faculty and staff believe that 5-15% of the students used marijuana in the past year.

According to last years PRIDE National Summary, 1.1% of 4th-5th grade students used marijuana at least once a year, 9.3% of 6th-8th grade students used marijuana at least once a year, and 28.8% of 9th-12th grade students used marijuana at least once a year.

2.5 Drug Information Quiz

The average score on the drug information quiz was 68.5%. This fell below the suggested average score of 77.8%.

In looking at the results of the drug knowledge quiz slight differences in the percentage figures may be found between the quiz results section and the percentage figures found in the tables chapter for these questions. In the case of the tables chapter all tables have a *N* of *Valid* and a *N* of *Missing* column which represents the number of respondents who actually marked a response to the question and the number of respondents who left the question blank, respectively. All tables in the tables chapter calculate percentage figures based on valid responses only (i.e. blank responses are ignored). However, when scoring the quiz a blank response is counted as an incorrect response (i.e. blank responses are NOT ignored). The figures in the **Drug Information Quiz** section more accurately reflect how well all participants performed on the quiz.

2.5.1 Alcohol Quiz Results

The following list ranks from hightest to lowest how well participants answered the quiz for this drug category.

- May cause liver damage (correct response is YES) (94.7% answered correctly)
- Will decrease reaction time (correct response is YES) (90.8% answered correctly)
- 10% of Alcohol users become addicted (correct response is YES) (76.5% answered correctly)
- Wine coolers have less alcohol than beer (correct response is NO) (65.9% answered correctly)
- Is a stimulant (correct response is NO) (56.0% answered correctly)
- May cause cancer (correct response is YES) (53.7% answered correctly)
- Is fat soluble (correct response is NO) (48.0% answered correctly)

2.5.2 Marijuana Quiz Results

The following list ranks from hightest to lowest how well participants answered the quiz for this drug category.

- May cause birth defects (correct response is YES) (86.7% answered correctly)
- May hurt immune system (correct response is YES) (79.8% answered correctly)
- Is less addictive than alcohol (correct response is NO) (74.3% answered correctly)
- Approved by FDA as a treatment for AIDS (correct response is NO) (66.5% answered correctly)
- May cause cancer (correct response is YES) (65.0% answered correctly)
- Is legal in some states (correct response is NO) (47.4% answered correctly)
- Is fat soluble (correct response is YES) (28.8% answered correctly)

2.5.3 Tobacco Quiz Results

The following list ranks from hightest to lowest how well participants answered the quiz for this drug category.

- Causes cancer (correct response is YES) (94.2% answered correctly)
- Causes low birth weight (correct response is YES) (91.8% answered correctly)
- Is less addictive than alcohol (correct response is NO) (86.3% answered correctly)
- Causes early skin damage (correct response is YES) (80.8% answered correctly)
- Most users are addicted by age 14 (correct response is YES) (67.7% answered correctly)
- Will decrease reaction time (correct response is NO) (60.5% answered correctly)
- Use by teens increasing (correct response is NO) (22.8% answered correctly)

2.6 Training Needs

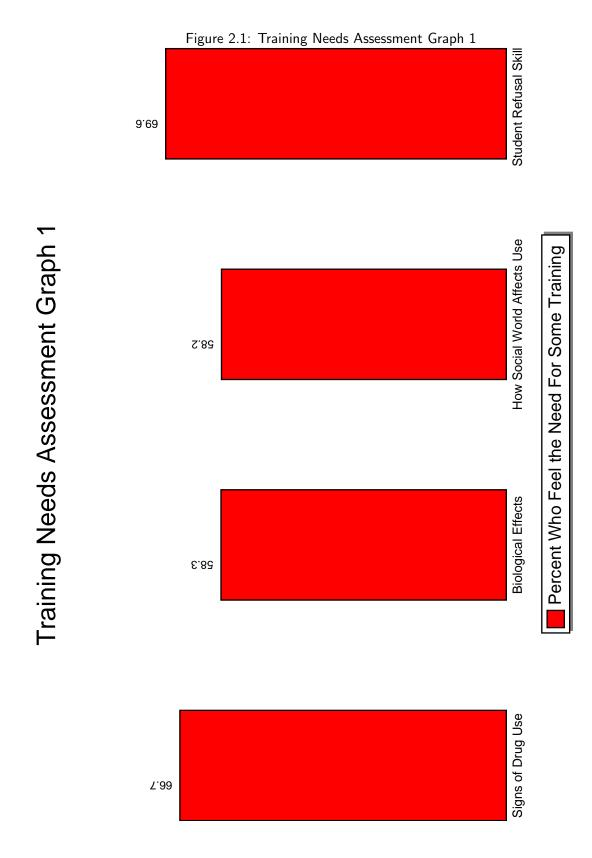
Faculty and staff reported training needs in the following areas:

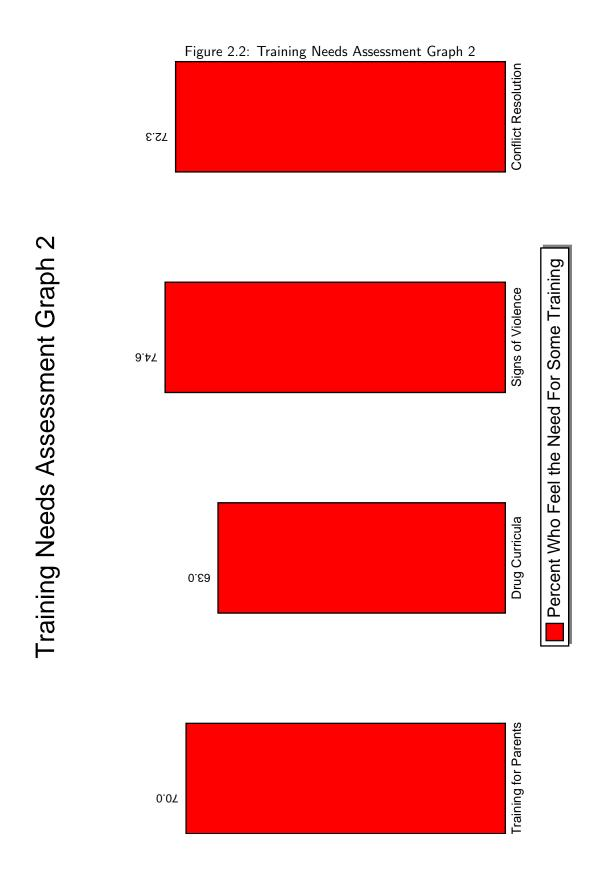
- Personal liabilities and responsibilities (75.9% said I need training)
- Violence prevention (bullying, threatening behaviors, etc.) (74.6% said I need training)
- Recognizing signs & symptoms of potential violence (74.6% said I need training)
- Conflict resolution (72.3% said I need training)
- Risk factor reduction (71.4% said I need training)

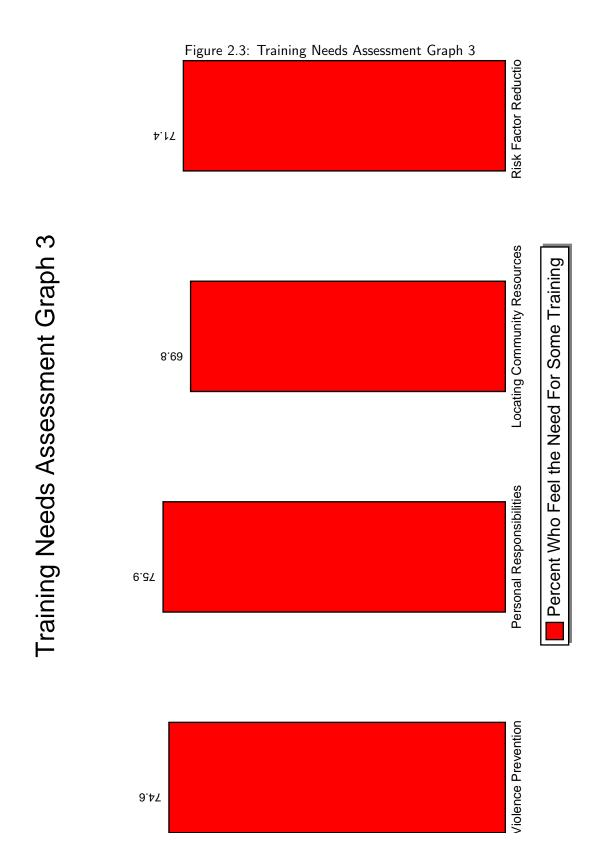
- Drug education training and awareness programs for parents (70.0% said I need training)
- Locating and using community resources (69.8% said I need training)
- Student refusal skills (69.6% said I need training)
- Recognizing signs and symptoms of alcohol and drug use (66.7% said I need training)
- Alcohol and other drug curricula (63.0% said I need training)
- Biological effects of alcohol and drugs (58.3% said I need training)
- How the child's social world may affect alcohol and drug use (58.2% said I need training)

2.7 Graphs of Training Needs

The following graphs examine the questions regarding training needs and reports the percentage of the faculty and staff who feel the need for some training broken down by job categories.

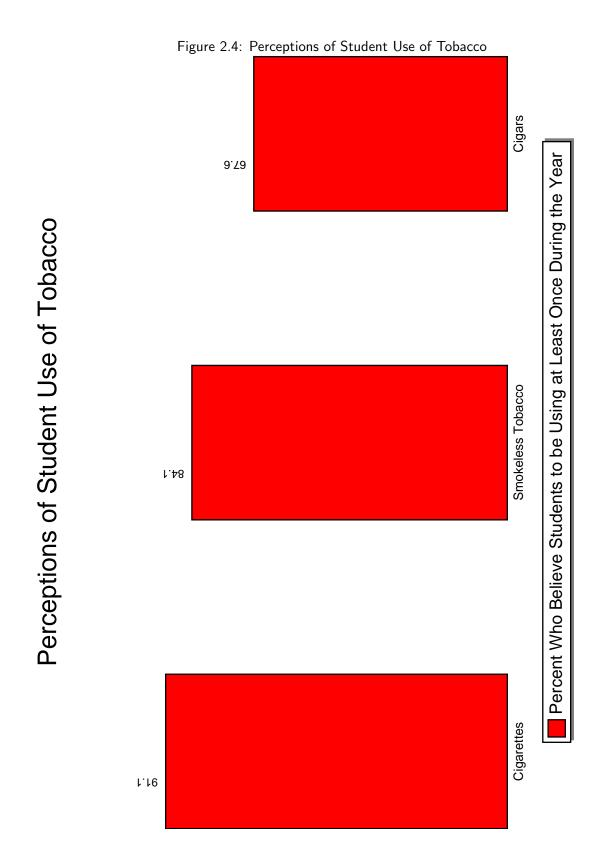


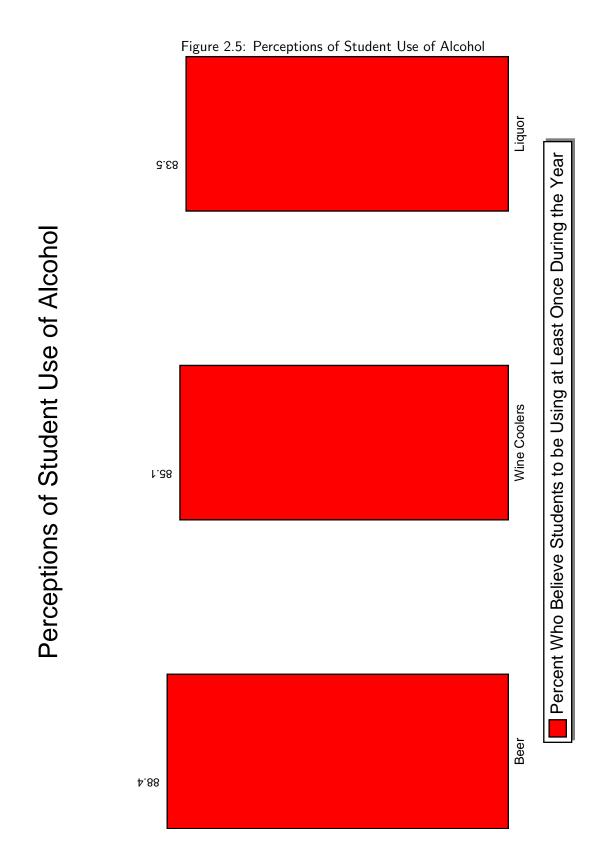


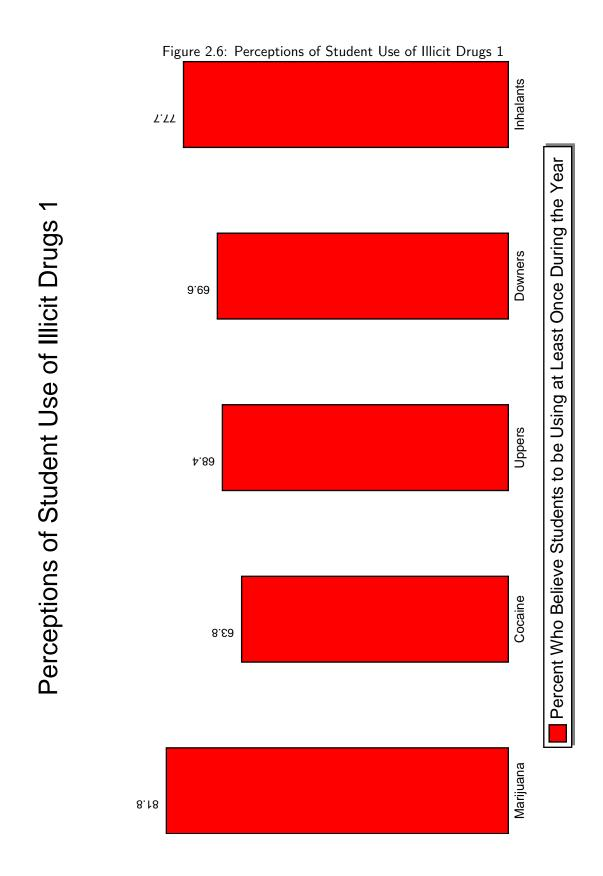


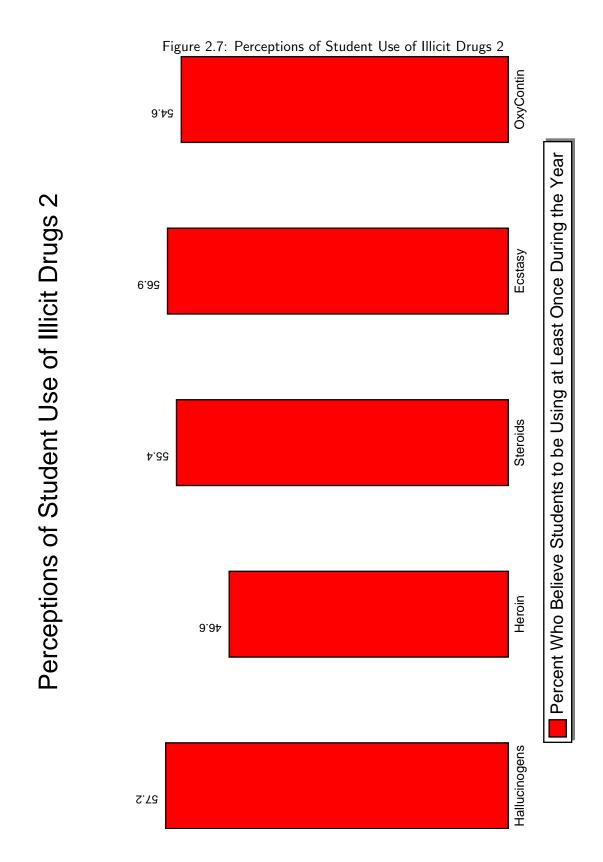
2.8 Graphs of Faculty Perceptions of Student Use

The following graphs examine the questions regarding the perceptions by faculty and staff of student use of drugs.



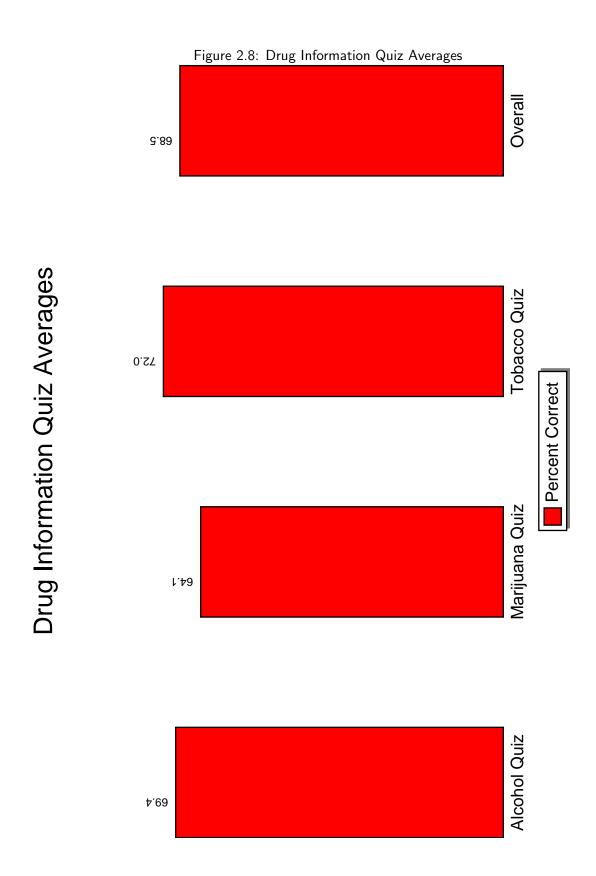






2.9 Graphs of Drug Information Quiz

The following graphs examine how well the faculty and staff answered the drug quiz questions.



Chapter 3

Percentage Tables

This chapter contains your school needs assessment results in tabular form. Each table corresponds to an item on the needs assessment. The tables contain percentage data on each question. The *N* of *Valid* column contains the number of workers responding to the item and the *N* of *Missing* column contains the number of workers not responding to the item. The remaining columns contain the percentages of workers responding to the particular response categories.

The percentage tables of the report appear in the same order as corresponding questions on the needs assessment. The preceding Table of Contents contains the percentage tables by section and gives the page number where each is located.

3.1 Information About My Work

Table 3.1: My major teaching area is

	N of	N of		Social	Foreign					Do Not
	Valid	Miss	Science	Science	Language	PE/Health	English	Math	Other	Teach
TOTAL	29666	2713	8.2	8.1	1.9	3.8	13.0	10.6	44.6	9.8

	Table 3.2: I work at an							
N of N of Elementary Middle/Junior High Alternative								
	Valid	Miss	School	High School	School	School	Other	
TOTAL	30583	1796	35.4	28.9	32.8	0.9	1.9	

3.2 Drug Information

3.2.1 Alcohol

Table 3.3: May cause liver damage (correct response is YES)

	N of	N of		
	Valid	Miss	Yes	No
TOTAL	30709	1670	99.8	0.2

Table 3.4: May cause cancer (correct response is YES)

	N of	N of		
	Valid	Miss	Yes	No
TOTAL	29125	3254	59.7	40.3

Table 3.5: 10% of Alcohol users become addicted (correct response is YES)

	N of	N of		
	Valid	Miss	Yes	No
TOTAL	29314	3065	84.5	15.5

Table 3.6: Is fat soluble (correct response is NO)

	N of	N of		
	Valid	Miss	Yes	No
TOTAL	27867	4512	44.3	55.7

Table 3.7: Wine coolers have less alcohol than beer (correct response is NO)

	N of	N of		
	Valid	Miss	Yes	No
TOTAL	29369	3010	27.3	72.7

Table 3.8: Is a stimulant (correct response is NO)

	N of	N of		
	Valid	Miss	Yes	No
TOTAL	29735	2644	39.0	61.0

Table 3.9: Will decrease reaction time (correct response is YES)

	N of	N of		
	Valid	Miss	Yes	No
TOTAL	30350	2029	96.9	3.1

3.2.2 Marijuana

Table 3.10: May hurt immune system (correct response is YES)

	N of	N of		,
	Valid	Miss	Yes	No
TOTAL	29602	2777	87.3	12.7

Table 3.11: Is fat soluble (correct response is YES)

	N of	N of		
	Valid	Miss	Yes	No
TOTAL	27160	5219	34.3	65.7

Table 3.12: May cause birth defects (correct response is YES)

	N of	N of		
	Valid	Miss	Yes	No
TOTAL	29989	2390	93.6	6.4

Table 3.13: May cause cancer (correct response is YES)

	N of	N of		
	Valid	Miss	Yes	No
TOTAL	28835	3544	73.0	27.0

Table 3.14: Is less addictive than alcohol (correct response is NO)

	N of	N of		
	Valid	Miss	Yes	No
TOTAL	29344	3035	18.0	82.0

Table 3.15: Is legal in some states (correct response is NO)

	N of	N of		
	Valid	Miss	Yes	No
TOTAL	29543	2836	48.1	51.9

Table 3.16: Approved by FDA as a treatment for AIDS (correct response is NO)

	N of	N of		
	Valid	Miss	Yes	No
TOTAL	28896	3483	25.5	74.5

3.2.3 Tobacco

Table 3.17: Causes cancer (correct response is YES)

	N of	N of		
	Valid	Miss	Yes	No
TOTAL	30636	1743	99.5	0.5

Table 3.18: Causes low birth weight (correct response is YES)

	N of	N of		
	Valid	Miss	Yes	No
TOTAL	30271	2108	98.2	1.8

Table 3.19: Is less addictive than alcohol (correct response is NO)

	N of	N of		
	Valid	Miss	Yes	No
TOTAL	29801	2578	6.2	93.8

Table 3.20: Causes early skin damage (correct response is YES)

			`	
	N of	N of		
	Valid	Miss	Yes	No
TOTAL	29623	2756	88.3	11.7

Table 3.21: Will decrease reaction time (correct response is NO)

	N of	N of		
	Valid	Miss	Yes	No
TOTAL	29074	3305	32.6	67.4

Table 3.22: Most users are addicted by age 14 (correct response is YES)

	N of	N of		
	Valid	Miss	Yes	No
TOTAL	29389	2990	74.6	25.4

Table 3.23: Use by teens increasing (correct response is NO)

	N of	N of		
	Valid	Miss	Yes	No
TOTAL	29856	2523	75.3	24.7

3.3 Drug Use Behavior of Students

Table 3.24: Within the past year, what percentage of your school's students used cigarettes

	N of	N of		Less					
	Valid	Miss	None	than 5%	5-15%	16-25%	26-50%	51-75%	76-100%
TOTAL	30321	2058	8.9	23.6	18.9	18.3	18.5	9.7	2.1

Table 3.25: Within the past year, what percentage of your school's students used smokeless tobacco

	N of	N of		Less					
	Valid	Miss	None	than 5%	5-15%	16-25%	26-50%	51-75%	76-100%
TOTAL	30231	2148	15.9	32.3	20.2	15.4	11.3	4.2	0.8

Table 3.26: Within the past year, what percentage of your school's students used cigars

	N of	N of		Less					
	Valid	Miss	None	than 5%	5-15%	16-25%	26-50%	51-75%	76-100%
TOTAL	29981	2398	32.4	46.4	11.8	5.3	2.6	1.2	0.4

Table 3.27: Within the past year, what percentage of your school's students used beer

	0.2.			, - , - , - , - , - , - , - , - , - ,	3 0. 0 0 0 0	ge e. yea.		4400	
	N of	N of		Less					
	Valid	Miss	None	than 5%	5-15%	16-25%	26-50%	51-75%	76-100%
TOTAL	30229	2150	11.6	21.3	14.3	14.2	17.4	15.8	5.4

Table 3.28: Within the past year, what percentage of your school's students used wine coolers

10510 0.2	O. 1111111	tile pe	iot yeur,	What pere	cirtuge of	your serie	or o otage.	res asca w	1110 0001015
	N of	N of		Less					
	Valid	Miss	None	than 5%	5-15%	16-25%	26-50%	51-75%	76-100%
TOTAL	30131	2248	14.9	24.3	16.7	15.2	15.2	10.7	3.1

Table 3.29: Within the past year, what percentage of your school's students used liquor

		0.20		o past j	ou., mae p	9. 99648	o o. jou. o			<u> </u>
		N of	N of		Less					
		Valid	Miss	None	than 5%	5-15%	16-25%	26-50%	51-75%	76-100%
T	OTAL	30121	2258	16.5	25.1	15.6	14.4	14.5	10.3	3.5

Table 3.30: Within the past year, what percentage of your school's students used marijuana

	N of	N of		Less					
	Valid	Miss	None	than 5%	5-15%	16-25%	26-50%	51-75%	76-100%
TOTAL	30118	2261	18.2	25.5	17.6	15.8	13.4	7.1	2.2

T 0 01 \A/'	1		
Table 3.31: Within the past year,	What narcantage o	nt valir school's students lised	COCOIDA
Table J.JI. Within the past year,	Wilat percentage o	di voui scilooi s studelits used	COCame

			1 /	, ,		J			
	N of	N of		Less					
	Valid	Miss	None	than 5%	5-15%	16-25%	26-50%	51-75%	76-100%
TOTAL	30053	2326	36.2	38.9	13.8	6.7	3.1	1.1	0.3

Table 3.32: Within the past year, what percentage of your school's students used uppers

	N of	N of		Less					
	Valid	Miss	None	than 5%	5-15%	16-25%	26-50%	51-75%	76-100%
TOTAL	30045	2334	31.6	35.9	17.7	8.5	4.4	1.7	0.4

Table 3.33: Within the past year, what percentage of your school's students used downers

			1 7			,			
	N of	N of		Less					_
	Valid	Miss	None	than 5%	5-15%	16-25%	26-50%	51-75%	76-100%
TOTAL	29946	2433	30.4	38.3	17.7	8.3	3.7	1.4	0.3

Table 3.34: Within the past year, what percentage of your school's students used inhalants

	N of	N of		Less					
	Valid	Miss	None	than 5%	5-15%	16-25%	26-50%	51-75%	76-100%
TOTAL	29987	2392	22.3	43.8	19.4	8.6	3.9	1.6	0.4

Table 3.35: Within the past year, what percentage of your school's students used hallucinogens

	N of	N of		Less					
	Valid	Miss	None	than 5%	5-15%	16-25%	26-50%	51-75%	76-100%
TOTAL	29913	2466	42.8	39.6	10.6	4.4	1.7	0.7	0.2

Table 3.36: Within the past year, what percentage of your school's students used heroin

	N of	N of		Less					
	Valid	Miss	None	than 5%	5-15%	16-25%	26-50%	51-75%	76-100%
TOTAL	29932	2447	53.4	36.2	6.4	2.6	0.9	0.4	0.2

Table 3.37: Within the past year, what percentage of your school's students used anabolic steroids

•	N of	N of		Less					
	Valid	Miss	None	than 5%	5-15%	16-25%	26-50%	51-75%	76-100%
TOTAL	29888	2491	44.6	35.8	12.0	4.8	1.8	0.7	0.2

Table 3.38: Within the past year, what percentage of your school's students used ecstasy

	N of	N of		Less					
	Valid	Miss	None	than 5%	5-15%	16-25%	26-50%	51-75%	76-100%
TOTAL	29893	2486	43.1	34.9	12.3	5.6	2.6	1.1	0.4

Table 3.39: Within the past year, what percentage of your school's students used oxycontin

	N of	N of		Less					
	Valid	Miss	None	than 5%	5-15%	16-25%	26-50%	51-75%	76-100%
TOTAL	29709	2670	45.4	36.0	11.0	4.6	1.9	0.9	0.3

3.4 Safety in the Workplace

Table 3.40: My workplace is safe

	31 101 1119			
	N of	N of		
	Valid	Miss	Yes	No
TOTAL	28424	3955	57.3	42.7

Table 3.41: My workplace is unsafe due to: Alcohol and/or drug use by students

	N of	N of	Don't	Do Not	Somewhat		Strongly
	Valid	Miss	Know	Agree	Agree	Agree	Agree
TOTAL	15138	17241	17.3	31.6	33.7	13.5	3.9

Table 3.42: My workplace is unsafe due to: Drug dealing by students

	N of	N of	Don't	Do Not	Somewhat		Strongly
	Valid	Miss	Know	Agree	Agree	Agree	Agree
TOTAL	15118	17261	20.0	33.9	30.4	12.5	3.2

Table 3.43: My workplace is unsafe due to: Students who carry weapons

	N of	N of	Don't	Do Not	Somewhat		Strongly
	Valid	Miss	Know	Agree	Agree	Agree	Agree
TOTAL	15088	17291	19.1	33.8	35.1	10.0	2.1

Table 3.44: My workplace is unsafe due to: "Outsiders" coming into the school

Table 3.77.	iviy	VVOIR	place is	ulisaic	duc to.	Outsiders	COIIIIII	giiito	the sensor
	N	of	N of	Don't	Do Not	Somewh	at		Strongly
	Val	id	Miss	Know	Agree	Agr	ree Ag	gree	Agree
TOTAL	1528	32	17097	9.1	28.6	34	1.9 1	18.3	9.2

Table 3.45: My workplace is unsafe due to: Students being more violent than in the past

	N of	N of	Don't	Do Not	Somewhat		Strongly
	Valid	Miss	Know	Agree	Agree	Agree	Agree
TOTAL	15347	17032	5.5	17.6	31.9	28.4	16.6

Table 3.46: My workplace is unsafe due to: Rules being unclear or not enforced

	N of	N of	Don't	Do Not	Somewhat		Strongly
	Valid	Miss	Know	Agree	Agree	Agree	Agree
TOTAL	15296	17083	4.7	34.3	26.0	19.5	15.5

Table 3.47: My workplace is unsafe due to: Lack of cooperation when police are called

	N of	N of	Don't	Do Not	Somewhat		Strongly
	Valid	Miss	Know	Agree	Agree	Agree	Agree
TOTAL	15024	17355	21.4	60.8	10.8	4.7	2.2

Table 3.48: My workplace is unsafe due to: Influence of violence in movies and music

	N of	N of	Don't	Do Not	Somewhat		Strongly
	Valid	Miss	Know	Agree	Agree	Agree	Agree
TOTAL	15328	17051	6.8	14.4	30.0	25.7	23.0

Table 3.49: My workplace is unsafe due to: Lack of security officer (police) at my school

	N of	N of	Don't	Do Not	Somewhat		Strongly
	Valid	Miss	Know	Agree	Agree	Agree	Agree
TOTAL	15156	17223	7.5	50.2	19.0	12.6	10.7

Table 3.50: My workplace is unsafe due to: Poor parental support for school policies

	N of	N of	Don't	Do Not	Somewhat		Strongly
	Valid	Miss	Know	Agree	Agree	Agree	Agree
TOTAL	15522	16857	4.2	11.6	28.7	26.4	29.1

3.5 School Personnel Opinions

	Table 3.5	51: Par	ents set	<u>clear rules</u>	for their child	dren	
	N of	N of					Α
	Valid	Miss	Never	Seldom	Sometimes	Often	Lot
TOTAL	30389	1990	1.8	25.9	58.0	12.0	2.2

Table 3.52: Students buy and sell drugs when NOT at school

	N of	N of					Α
	Valid	Miss	Never	Seldom	Sometimes	Often	Lot
TOTAL	29535	2844	16.9	26.1	41.1	13.4	2.6

Table 3.53: Students buy and sell drugs AT school

	N of	N of					Α
	Valid	Miss	Never	Seldom	Sometimes	Often	Lot
TOTAL	29587	2792	35.6	33.6	25.7	4.2	0.9

Table 3.54: Teachers talk to students about the dangers of alcohol and drug use

	N of	N of					Α	
	Valid	Miss	Never	Seldom	Sometimes	Often	Lot	
TOTAL	30352	2027	0.9	9.1	38.1	36.6	15.4	

Table 3.55: Parents talk to students about the dangers of alcohol and drug use

								*** *** 8
		N of	N of					A
		Valid	Miss	Never	Seldom	Sometimes	Often	Lot
_	TOTAL	29550	2829	1.4	20.7	58.4	16.3	3.2

Table 3.56: Students skip school without parents' parmission

	N of	N of					Α
	Valid	Miss	Never	Seldom	Sometimes	Often	Lot
TOTAL	30059	2320	11.1	27.3	39.8	15.1	6.6

3.6 School Personnel Perceptions

Table 3.57: The administration informs parents of prom night dangers

	N of	N of	Don't	Do Not	Somewhat		Strongly
	Valid	Miss	Know	Agree	Agree	Agree	Agree
TOTAL	28284	4095	41.8	7.8	14.8	24.9	10.7

Table 3.58: My school has a dress code that prohibits advertising alcohol & drugs

	N of	N of	Don't	Do Not	Somewhat		Strongly
	Valid	Miss	Know	Agree	Agree	Agree	Agree
TOTAL	30249	2130	3.6	3.2	6.8	35.5	50.9

Table 3.59: My school suspends students who are truant

	N of	N of	Don't	Do Not	Somewhat		Strongly
	Valid	Miss	Know	Agree	Agree	Agree	Agree
TOTAL	29534	2845	16.8	28.3	18.3	24.1	12.5

Table 3.60: Our school curriculum promotes "NO USE" for alcohol and drugs

	ubic 0.00.	O 41. 50	moor car	· · · ca · a · · ·	promotes		or arcomo	r ana arags
		N of	N of	Don't	Do Not	Somewhat		Strongly
_		Valid	Miss	Know	Agree	Agree	Agree	Agree
	TOTAL	30317	2062	3.8	2.6	10.7	34.9	47.9

Table 3.61: The administration follows up on all alcohol and drug use reports

 abic 5.01.	THC au	11111111361	ation for	iows up on	all alcollol	and drug	use reports
	N of	N of	Don't	Do Not	Somewhat		Strongly
	Valid	Miss	Know	Agree	Agree	Agree	Agree
TOTAL	29954	2425	25.8	4.2	12.2	30.1	27.7

Table 3.62: School personnel know that information which is life threatening must be disclosed

	N of	N of	Don't	Do Not	Somewhat		Strongly	
	Valid	Miss	Know	Agree	Agree	Agree	Agree	
TOTAL	30167	2212	7.9	3.1	9.1	36.7	43.2	

Table 3.63: School personnel know how to get help from outside the school for students who use alcohol and drugs

	N of	N of	Don't	Do Not	Somewhat		Strongly
	Valid	Miss	Know	Agree	Agree	Agree	Agree
TOTAL	30206	2173	10.2	6.7	20.0	35.9	27.3

Table 3.64: School personnel always report students whom they suspect of using or dealing drugs

	N of	N of	Don't	Do Not	Somewhat		Strongly
	Valid	Miss	Know	Agree	Agree	Agree	Agree
TOTAL	30094	2285	13.2	7.9	18.0	32.2	28.7

Table 3.65: School personnel always report students whom they suspect of bullying or threatening behavior

	N of	N of	Don't	Do Not	Somewhat		Strongly
	Valid	Miss	Know	Agree	Agree	Agree	Agree
TOTAL	30235	2144	6.6	9.9	22.9	34.8	25.8

3.7 Training Needs

Table 3.66: Recognizing signs and symptoms of alcohol and drug use

	N of	N of	No	Some	A Lot Of
	Valid	Miss	Training	Training	Training
TOTAL	29853	2526	33.3	58.4	8.3

Table 3.67: Biological effects of alcohol and drugs

•	N of	N of	No	Some	A Lot Of
	Valid	Miss	Training	Training	Training
TOTAL	29708	2671	41.7	51.7	6.6

Table 3.68: How the child's social world may affect alcohol and drug use

	N of	N of	No	Some	A Lot Of
	Valid	Miss	Training	Training	Training
TOTAL	29579	2800	41.8	51.3	6.9

Table 3.69: Student refusal skills

			No		A Lot Of
	Valid	Miss	Training	Training	Training
TOTAL	29163	3216	30.4	57.1	12.5

Table 3.70: Drug education training and awareness programs for parents

			0		0 - 1
	N of	N of	No	Some	A Lot Of
	Valid	Miss	Training	Training	Training
TOTAL	29670	2709	30.0	51.7	18.3

Table 3.71: Alcohol and other drug curricula

	N of	N of	No	Some	A Lot Of
	Valid	Miss	Training	Training	Training
TOTAL	29492	2887	37.0	54.2	8.7

Table 3.72: Recognizing signs & symptoms of potential violence

	N of	N of	No	Some	A Lot Of
	Valid	Miss	Training	Training	Training
TOTAL	29788	2591	25.4	59.7	14.8

Table 3.73: Conflict resolution										
	N of	N of	No	Some	A Lot Of					
	Valid	Miss	Training	Training	Training					
TOTAL	29733	2646	27.7	57.2	15.1					

Table 3.74: Violence prevention (bullying, threatening behaviors, etc.)

•	N of	N of	No	Some	A Lot Of
	Valid	Miss	Training	Training	Training
TOTAL	29797	2582	25.4	57.9	16.7

Table 3.75: Personal liabilities and responsibilities

	N of	N of	No	Some	A Lot Of
	Valid	Miss	Training	Training	Training
TOTAL	29774	2605	24.1	58.1	17.8

Table 3.76: Locating and using community resources

Tuble 3.7 0. Educating and asing community resources								
	N of	N of	No	Some	A Lot Of			
	Valid	Miss	Training	Training	Training			
TOTAL	29749	2630	30.2	57.6	12.1			

-	\sim		D: 1	.	1
Ianie	۲.	//:	RISK	tactor	reduction

	N of	N of	No	Some	A Lot Of
	Valid	Miss	Training	Training	Training
TOTAL	29643	2736	28.6	59.6	11.8

3.8 School Programs

Table 3.78: Alcohol and drug curriculum for all grades

	N of	N of	Don't	Do Not	Somewhat		Strongly
	Valid	Miss	Know	Agree	Agree	Agree	Agree
TOTAL	30138	2241	19.6	19.9	26.7	24.5	9.3

Table 3.79: Teacher training program for drug prevention education

	N of	N of	Don't	Do Not	Somewhat		Strongly
	Valid	Miss	Know	Agree	Agree	Agree	Agree
TOTAL	30004	2375	20.2	33.0	25.8	16.3	4.7

Table 3.80: Program for students who have an alcohol and/or drug problem

145.0 0.0					u u	, 0	-6 P. 0 2 . 0
	N of	N of	Don't	Do Not	Somewhat		Strongly
	Valid	Miss	Know	Agree	Agree	Agree	Agree
TOTAL	29835	2544	35.2	32.3	16.6	11.8	4.1

Table 3.81: Support group for students recovering from substance abuse

	N of	N of	Don't	Do Not	Somewhat		Strongly
	Valid	Miss	Know	Agree	Agree	Agree	Agree
TOTAL	29748	2631	41.6	35.3	11.5	8.3	3.3

Table 3.82: Student anti-drug organization or program

	N of	N of	Don't	Do Not	Somewhat		Strongly
	Valid	Miss	Know	Agree	Agree	Agree	Agree
TOTAL	29782	2597	24.9	24.9	19.1	20.9	10.1

Table 3.83: Drug awareness/education program for parents

	N of	N of	Don't	Do Not	Somewhat		Strongly
	Valid	Miss	Know	Agree	Agree	Agree	Agree
TOTAL	29753	2626	36.0	32.5	15.9	11.1	4.5

Table 3.84: Crisis intervention team

	N of	N of	Don't	Do Not	Somewhat		Strongly
	Valid	Miss	Know	Agree	Agree	Agree	Agree
TOTAL	29803	2576	25.8	17.1	20.8	23.8	12.5

Table 3.85: Parent, Teacher, Student Association (PTA, PTO, etc)

	N of	N of	Don't	Do Not	Somewhat		Strongly
	Valid	Miss	Know	Agree	Agree	Agree	Agree
TOTAL	30079	2300	6.1	12.5	14.5	31.8	35.1

Table 3.86: Employee assistance program available

	N of	N of	Don't	Do Not	Somewhat		Strongly
	Valid	Miss	Know	Agree	Agree	Agree	Agree
TOTAL	29741	2638	37.9	19.5	16.1	17.9	8.6

Table 3.87: Violence prevention program

					1 0		
	N of	N of	Don't	Do Not	Somewhat		Strongly
	Valid	Miss	Know	Agree	Agree	Agree	Agree
TOTAL	29830	2549	30.5	22.7	21.9	17.6	7.4

Table 3.88: Policy for dealing with violence

	N of	N of	Don't	Do Not	Somewhat		Strongly
	Valid	Miss	Know	Agree	Agree	Agree	Agree
TOTAL	30003	2376	13.2	10.0	24.2	33.4	19.2

Table 3.89: Student assistance program

					1 0		
	N of	N of	Don't	Do Not	Somewhat		Strongly
	Valid	Miss	Know	Agree	Agree	Agree	Agree
TOTAL	29748	2631	31.3	15.3	21.0	21.6	10.8

3.9 School Policy

Table 3.90: School personnel understand the school drug policy

	N of	N of	Don't	Do Not	Somewhat		Strongly
	Valid	Miss	Know	Agree	Agree	Agree	Agree
TOTAL	30228	2151	7.2	4.9	18.7	37.7	31.4

Table 3.91: School personnel know the consequences of student drug use

	N of	N of	Don't	Do Not	Somewhat		Strongly
	Valid	Miss	Know	Agree	Agree	Agree	Agree
TOTAL	30091	2288	8.1	6.8	21.1	36.5	27.5

Table 3.92: The school policy on drugs is applied fairly

	N of	N of	Don't	Do Not	Somewhat		Strongly
	Valid	Miss	Know	Agree	Agree	Agree	Agree
TOTAL	29946	2433	16.9	8.3	16.4	32.7	25.7

Table 3.93: The school policy is applied consistently

	N of	N of	Don't	Do Not	Somewhat		Strongly
	Valid	Miss	Know	Agree	Agree	Agree	Agree
TOTAL	29776	2603	18.2	9.8	16.9	30.6	24.4

Table 3.94: Strict enforcement of drug policy has minimized our problems

					Somewhat		
	Valid	Miss	Know	Agree	Agree	Agree	Agree
TOTAL	29832	2547	24.7	13.6	19.6	24.2	18.0

Table 3.95: School policy on threatening behaviors by students is applied consistently

	N of	N of	Don't	Do Not	Somewhat		Strongly
	Valid	Miss	Know	Agree	Agree	Agree	Agree
TOTAL	30088	2291	12.9	17.2	22.7	28.1	19.2

Table 3.96: Strict enforcement of violence policy has minimized our problems

					· · J		
	N of	N of	Don't	Do Not	Somewhat		Strongly
	Valid	Miss	Know	Agree	Agree	Agree	Agree
TOTAL	29988	2391	17.5	17.0	23.3	25.1	17.1